



UNIVERSITY OF CAMBRIDGE INTERNATIONAL EXAMINATIONS International General Certificate of Secondary Education

	NSTRUCTIONS FIRST er number, candidate number and name		
No Additional M	laterials are required.		
Candidates ans	wer on the Question Paper.		
			1 hour 15 minutes
Paper 2 Core		Oct	ober/November 2012
BIOLOGY (US)			0438/21
CENTER NUMBER		CANDIDATE NUMBER	
CANDIDATE NAME			

Write in dark blue or black pen.

You may use a pencil for any diagrams or graphs.

Do not use staples, paper clips, highlighters, glue or correction fluid.

DO NOT WRITE IN ANY BARCODES.

Answer all questions.

Electronic calculators may be used.

You may lose marks if you do not show your work or if you do not use appropriate units.

At the end of the examination, fasten all your work securely together.

The number of marks is given in brackets [] at the end of each question or part question.

1	
2	
3	
4	
5	
6	
7	
8	
9	
Total	
	·

For Examiner's Use



1	Ver	tebrate animals are grouped into a number of classes .	
	Cor	mplete the sentences by naming each of the vertebrate classes that are described.	
	(a)	A vertebrate with scaly skin and no legs could be either a	
		or a	[2]
	(b)	A vertebrate with lungs and hair is a but if it has feathers	
		instead of hair it is a	[2]
		lTota	l: 41

2 Fig. 2.1 shows a section through the eye of a small mammal as viewed with a microscope.

For Examiner's Use

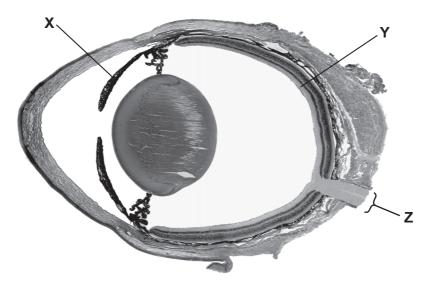


Fig. 2.1

(a) Name the structures labeled X, Y and Z.

	X		
	Y		
	Z		3]
(b)		udent looks at a clock at the far end of an examination room and then looks at ram on her examination paper.	а
	Desc	cribe the changes that take place in her eyes so that she can focus on the diagram	١.
			•••
			•••
		Ţ,	41


(c) The shortest distance from the eye at which a clear focus is possible is known as the near point. As a person gets older this distance changes.

Table 2.1 shows the near point for people of different ages who have normal vision.

For Examiner's Use

Table 2.1

age / years	distance of near point / cm
10	7.0
15	8.5
20	10.0
25	12.5
40	22.0
50	40.0
60	80.0



(i)	Plot the data in Table 2.1 on the grid.	[4]	For
(ii)	Use the graph to estimate the distance of the near point for a 30 year old person	١.	Examiner's Use
		[1]	
(iii)	Use the graph to estimate the age of a person whose near point is 32.0 cm.		
		[1]	
	[Total:	13]	

3 Fig. 3.1 shows an external view of the heart.

For Examiner's Use

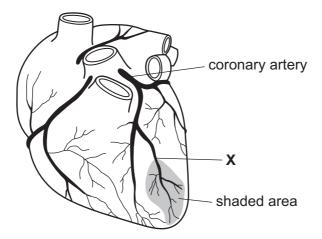
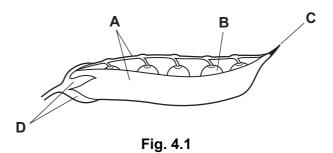


Fig. 3.1

(a)	A blood clot is stuck at X . Explain what will happen to the heart muscle cells in the shaded area on Fig. 3.1.
	[3]
(b)	List three actions people can take to reduce the risk of having a blood clot in the coronary arteries.
	1
	2
	3
	[3]
	[Total: 6]

4 Fig. 4.1 shows a section along a pea pod, the fruit of a pea plant.





(a)	(i)	Name the parts of t	he original	pea	flower	from	which	structures	Α	and	В	have
		developed.										

Α	
В	[2]

(ii)	Parts C and D are the remains of parts of the pea flower. Suggest which part	C
	was and which part D was in the original flower.	

С	
D	[2]

Fig. 4.2 shows a section through a pea seed.

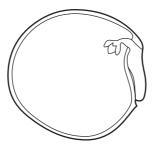


Fig. 4.2

(b) Label, with a label and line on Fig. 4.2 the plumule, the radicle and the testa of this seed.

Put your labels on Fig. 4.2.	[3]
i at your labolo off rig. 1.2.	L ^O .

(c) State two ways in which seeds are dispersed.

l	
2	[2

(d)	Nam	e three factors that are essential for all seeds to germinate.	For Examiner's Use
	1		
	2		
	3	[3]	
		[Total: 12]	

5 Fig. 5.1 shows a carbon cycle.

For Examiner's Use

[1]

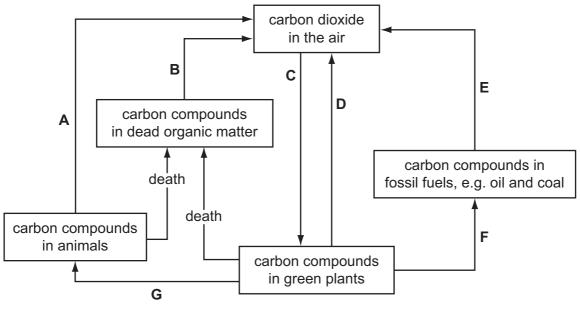


Fig. 5.1

(a) (i) Name the process represented by arrow A.

[1]

(ii) Name the process represented by arrow E.

[1]

(b) (i) Name one group of organisms responsible for process B.

[1]

(ii) List two environmental conditions needed for process B to occur.

1

2

[2]

(c) (i) Which arrow represents photosynthesis?

[1]

(ii) Complete the word equation for photosynthesis.

+ → oxygen + [2]

(iii) This process needs a supply of energy. Name the form of energy needed.

(a)	cannot be drawn as a cycle.
	Explain this difference.
	rol
	[3]
	[Total: 12]

6 Fig. 6.1 shows the body temperature of a student over a 32 hour period.

For Examiner's Use

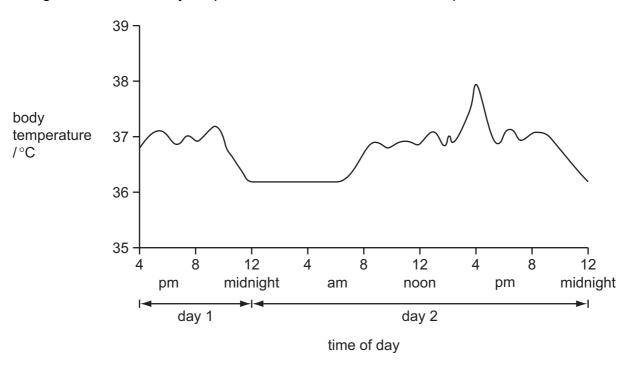


Fig. 6.1

	3		
(a)	a) Between 2.30pm and 4.15pm on day 2 the student was involved in gymnastics training		
	Explain why the body temperature increased during the training.		
	[2]		
(b)	The student had a normal body temperature of 36.8 °C. If the body temperature rises above normal, homeostasis takes place.		
	(i) Define homeostasis.		
	[2]		

ii)	Explain how sweating can help to change body temperature.	
	[3]	
	[0]	
	[Total: 7]	

7 Complete the sentences by writing the most appropriate word in each space. Use **only** words from the box. allele diploid fertilization gametes half gene haploid implantation mitosis meiosis In animals, new cells replace damaged cells. These new cells are formed from existing cells by division. When this happens the nucleus also has to divide. During the process of the nucleus divides into two new nuclei. These new nuclei contain the two sets of chromosomes, which is the number of chromosomes as the original nucleus. They are described as being· During the process of _____ a nucleus normally divides into four new nuclei that are not genetically identical. These nuclei contain _____ the number of chromosomes of the original nucleus and are described as ______. This type of division produces _____.

the original number of chromosomes is restored.

[Total: 8]

[8]

For Examiner's Use 8 Fig. 8.1 shows a cell from the palisade layer of a leaf.



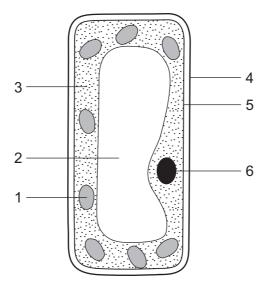


Fig. 8.1

(a) In Table 8.1 check (✓) the numbers that label the **three** features of the palisade cell which are also found in animal cells.

Table 8.1

label number	present in both animal and plant cells
1	
2	
3	
4	
5	
6	

[3]

(b)		ate and describe the function of two features of the palisade cell that are only found plant cells.		
	feature			
	function			
	feature			
	function			
		[4]		
(c)	Fig. 8.2	shows some red blood cells, which are animal cells.		
		Fig. 8.2		
	(i) Whi	ch feature normally present in an animal cell is absent from a red blood cell?		
		[1]		
	(ii) Stat cell	e the function of a red blood cell and describe one way in which the red blood is adapted to carry out its function.		
	•••••			
		[2]		
		[Total: 10]		

9 Fig. 9.1 shows a food web.

For Examiner's Use

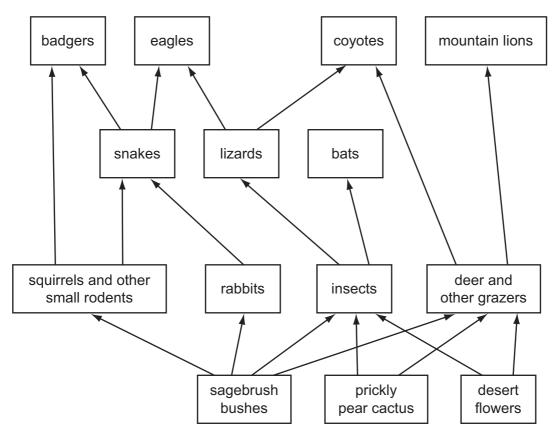


Fig. 9.1

	[2]
Explain the difference between a food web and a food chain.	

(b)	From the food web name:		
	(i)	a carnivore;	
	(ii)	a producer;	
	(iii)	a consumer from the 2nd trophic level.	[3]
(c)	In some regions, mountain lions have been hunted and face extinction.		
	Suggest how the coyotes might be affected if the mountain lion became extinct.		
			[3]
			[Total: 8]

© UCLES 2012

BLANK PAGE

BLANK PAGE

BLANK PAGE

Copyright Acknowledgements:

Question 8 Fig. 8.2 © Red Blood Cells; Science Photo Library C0088462

Permission to reproduce items where third-party owned material protected by copyright is included has been sought and cleared where possible. Every reasonable effort has been made by the publisher (UCLES) to trace copyright holders, but if any items requiring clearance have unwittingly been included, the publisher will be pleased to make amends at the earliest possible opportunity.

University of Cambridge International Examinations is part of the Cambridge Assessment Group. Cambridge Assessment is the brand name of University of Cambridge Local Examinations Syndicate (UCLES), which is itself a department of the University of Cambridge.